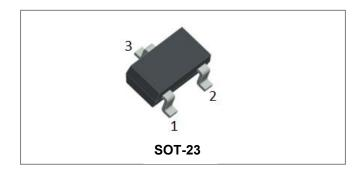


Technical Data Data Sheet N0599, Rev. C





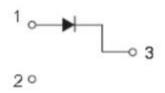
# MMBD914 SURFACE MOUNT FAST SWITCHING DIODE



#### **Features**

- Fast Switching Speed
- For General Purpose Switching Applictions
- High Conductance
- Low Current Leakage
- Small Outline Surface Mount Package
- RoHS compliant / Green EMC
- All SMC parts are traceable to the wafer lot
- Additional testing can be offered upon request

## **Schematic & Pin Configuration**



#### **Mechanical Characteristics**

Case: SOT-23, Molded Plastic

• Terminals: Plated leads Solderable per MIL-STD-202,

Method 208

Mounting Position: Any

• Weight: 0.008g

#### Maximum Ratings@TA=25°C unless otherwise specified

Characteristic	Symbol	Limits	Units
Reverse Voltage	V <sub>RM</sub>	75	V
Peak Repetitive Reverse Voltage Working Peak Reverse Voltage DC Blocking Voltage	V <sub>RRM</sub> V <sub>RWM</sub> V <sub>R</sub>	100	V
Average Rectified Current	lo	150	mA
Forward DC Current	I <sub>F</sub>	200	mA
Non-Repetitive Peak Forward Surge Current @t=1s	I <sub>FSM</sub>	1.0	Α
Power Dissipation	P <sub>tot</sub>	350	mW
Typical Thermal Resistance, Junction to Ambient	$R_{\theta JA}$	428	°C/W
Junction Temperature Range	TJ	150	°C
Storage Temperature Range	T <sub>STG</sub>	-55 to +155	°C

#### Electrical Characteristics @T<sub>A</sub>=25°C unless otherwise specified

Characteristic	Symbol	Min	Max	Units	Test Condition
Forward Voltage *	V <sub>F</sub>	-	0.855	V	@I <sub>F</sub> =10mA
Reverse Breakdown Voltage*	$V_R$	75	-	V	@I <sub>R</sub> =100uA
Reverse Leakage Current *	I <sub>R</sub>	-	1.0 25	uA nA	@V <sub>R</sub> =75V @V <sub>R</sub> =20V
Junction Capacitance	Cj	-	2.0	pF	V <sub>R</sub> =0V, f=1.0MHz
Reverse Recovery Time	t <sub>rr</sub>	-	4.0	ns	$I_F=I_R=10$ mA, $I_{RR}=0.1\times I_R$

<sup>\*</sup> Pulse width < 300 µs, duty cycle < 2%

- China Germany Korea Singapore United States
  - http://www.smc-diodes.com sales@ smc-diodes.com •



Technical Data Data Sheet N0599, Rev. C






## **Ordering Information**

Device	Package	Shipping
MMBD914	SOT-23 (Pb-Free)	3000pcs / reel

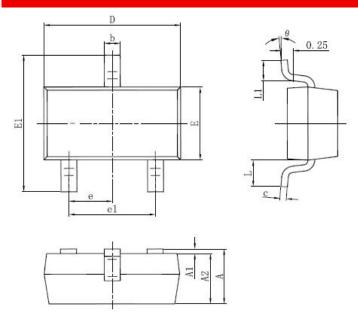
For information on tape and reel specifications, including part orientation and tape sizes, please refer to our tape and reel packaging specification.

## **Marking Diagram**



5D = Marking Code

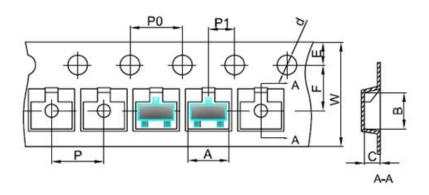
### **Mechanical Dimensions SOT-23**



		neters	Inches		
SYMBOL	MIN.	MAX.	MIN.	MAX.	
Α	0.890	1.150	0.035	0.045	
A1	0.000	0.100	0.000	0.004	
A2	0.900	1.050	0.035	0.041	
b	0.300	0.510	0.012	0.020	
С	0.076	0.170	0.003	0.007	
D	2.650	3.050	0.104	0.120	
Е	1.190	1.400	0.047	0.055	
E1	2.100	2.640	0.083	0.104	
е	0.950 TYP.		0.037 TYP.		
e1	1.780	2.050	0.070	0.081	
L	0.550 REF.		0.022 REF.		
L1	0.300	0.500	0.012	0.020	
θ	0°	8°	0°	8°	

Note: If date code is before 2016 year, please contact with factory about marking.

# **Carrier Tape Specification SOT-23**



CVMDOL	Millimeters		
SYMBOL	Min.	Max.	
Α	3.05	3.25	
В	2.67	2.87	
С	1.12	1.32	
d	1.40	1.60	
E	1.65	1.85	
F	3.40	3.60	
Р	3.90	4.10	
P0	3.90	4.10	
P1	1.90	2.10	
W	7.90	8.30	

- China Germany Korea Singapore United States
  - http://www.smc-diodes.com sales@ smc-diodes.com •



#### Technical Data Data Sheet N0599, Rev. C





#### DISCLAIMER:

- 1- The information given herein, including the specifications and dimensions, is subject to change without prior notice to improve product characteristics. Before ordering, purchasers are advised to contact the SMC Diode Solutions sales department for the latest version of the datasheet(s).
- 2- In cases where extremely high reliability is required (such as use in nuclear power control, aerospace and aviation, traffic equipment, medical equipment, and safety equipment), safety should be ensured by using semiconductor devices that feature assured safety or by means of users' fail-safe precautions or other arrangement.
- 3- In no event shall SMC Diode Solutions be liable for any damages that may result from an accident or any other cause during operation of the user's units according to the datasheet(s). SMC Diode Solution assumes no responsibility for any intellectual property claims or any other problems that may result from applications of information, products or circuits described in the datasheets.
- 4- In no event shall SMC Diode Solutions be liable for any failure in a semiconductor device or any secondary damage resulting from use at a value exceeding the absolute maximum rating.
- 5- No license is granted by the datasheet(s) under any patents or other rights of any third party or SMC Diode Solutions.
- 6- The datasheet(s) may not be reproduced or duplicated, in any form, in whole or part, without the expressed written permission of SMC Diode Solutions.
- 7- The products (technologies) described in the datasheet(s) are not to be provided to any party whose purpose in their application will hinder maintenance of international peace and safety nor are they to be applied to that purpose by their direct purchasers or any third party. When exporting these products (technologies), the necessary procedures are to be taken in accordance with related laws and regulations..